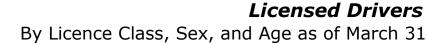




	2014	2015	2016	2017	2018
Total Drivers					
14-15 years old	29,152	29,640	31,577	32,353	33,634
16-17 years old	61,077	61,786	63,968	63,977	64,128
18-20 years old	123,039	124,191	123,011	121,934	122,766
21-24 years old	210,588	212,973	210,458	204,159	200,029
25-34 years old	636,719	662,129	675,153	671,446	664,225
35-44 years old	563,907	583,047	595,944	603,684	617,772
45-54 years old	550,376	551,299	549,525	539,865	534,940
55-64 years old	452,461	470,939	488,373	496,607	508,869
65-69 years old	144,054	153,325	161,980	165,201	171,191
70-74 years old	95,209	100,254	104,822	114,058	123,597
75-79 years old	63,095	65,171	67,827	70,979	74,877
80 years and over	56,783	59,165	62,012	64,275	67,062
Total Licensed Drivers in Alberta	2,986,460	3,073,919	3,134,650	3,148,538	3,183,090
Female					
14-15 years old	13,559	14,135	15,165	15,609	16,470
16-17 years old	28,593	29,156	30,480	30,622	30,660
18-20 years old	57,620	58,159	58,132	57,789	58,330
21-24 years old	98,707	99,446	98,995	96,842	94,787
25-34 years old	301,595	313,148	320,616	320,812	319,557
35-44 years old	265,758	274,783	281,932	286,998	295,303
45-54 years old	263,849	263,876	262,790	257,764	255,597
55-64 years old	214,372	223,299	232,683	237,071	243,950
65-69 years old	68,929	73,384	77,549	78,960	81,875
70-74 years old	45,420	48,019	50,457	55,053	59,837
75-79 years old	29,870	30,888	32,335	33,962	35,857
80 years and over	24,715	25,961	27,391	28,640	30,236
Total Female Licensed Drivers in Alberta	1,412,987	1,454,254	1,488,525	1,500,122	1,522,459



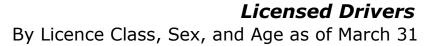




	2014	2015	2016	2017	2018
Male					
14-15 years old	15,593	15,505	16,412	16,744	17,164
16-17 years old	32,484	32,630	33,488	33,355	33,468
18-20 years old	65,419	66,032	64,879	64,145	64,436
21-24 years old	111,881	113,527	111,463	107,317	105,242
25-34 years old	335,124	348,981	354,537	350,634	344,668
35-44 years old	298,149	308,264	314,012	316,686	322,469
45-54 years old	286,527	287,423	286,735	282,101	279,343
55-64 years old	238,089	247,640	255,690	259,536	264,919
65-69 years old	75,125	79,941	84,431	86,241	89,316
70-74 years old	49,789	52,235	54,365	59,005	63,760
75-79 years old	33,225	34,283	35,492	37,017	39,020
80 years and over	32,068	33,204	34,621	35,635	36,826
Total Male Licensed Drivers in Alberta	1,573,473	1,619,665	1,646,125	1,648,416	1,660,631

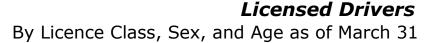
Drivers, including learner's class, are counted individually by age to reflect the total number of drivers licensed in Alberta. Only drivers whose licences are active and are not cancelled or suspended as of March 31 in each reporting year are included in the annual operator statistics. Holders of ID cards (class 8) are not classified as drivers and are not included in these tables.

For ID cardholders (class 8), see the last table in this report.






	2014	2015	2016	2017	2018
Class 1 ⁽¹⁾					
Total					
18-20 years old	748	751	674	650	703
21-24 years old	4,610	4,914	4,694	4,265	4,740
25-34 years old	27,602	28,927	28,980	28,299	28,127
35-44 years old	35,969	37,165	37,717	37,514	37,883
45-54 years old	37,365	37,602	37,158	35,770	35,175
55-64 years old	27,208	28,866	30,356	30,884	31,650
65-69 years old	5,354	5,763	6,133	6,251	6,601
70 years and over	3,346	3,661	4,010	4,366	4,809
Total Class 1 Drivers in Alberta	142,202	147,649	149,722	147,999	149,688
Female					
18-20 years old	13	14	16	10	6
21-24 years old	97	100	110	96	101
25-34 years old	791	818	790	741	732
35-44 years old	1,146	1,196	1,213	1,196	1,202
45-54 years old	1,380	1,397	1,375	1,300	1,264
55-64 years old	729	785	852	907	937
65-69 years old	67	79	91	95	113
70 years and over	27	32	33	37	37
Total Female Class 1 Drivers in Alberta	4,250	4,421	4,480	4,382	4,392





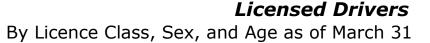
	2014	2015	2016	2017	2018
Male					
18-20 years old	735	737	658	640	697
21-24 years old	4,513	4,814	4,584	4,169	4,639
25-34 years old	26,811	28,109	28,190	27,558	27,395
35-44 years old	34,823	35,969	36,504	36,318	36,681
45-54 years old	35,985	36,205	35,783	34,470	33,911
55-64 years old	26,479	28,081	29,504	29,977	30,713
65-69 years old	5,287	5,684	6,042	6,156	6,488
70 years and over	3,319	3,629	3,977	4,329	4,772
Total Male Class 1 Drivers in Alberta	137,952	143,228	145,242	143,617	145,296

⁽¹⁾ Drivers holding a Class 1 licence may professionally drive any motor vehicle other than a motorcycle, or a motorcycle as a learner.






	2014	2015	2016	2017	2018
Class 2 ⁽²⁾					
Total					
18-24 years old	331	345	339	342	301
25-34 years old	3,921	3,880	3,824	3,611	3,492
35-44 years old	7,073	7,169	7,163	7,044	6,978
45-54 years old	7,904	7,827	7,585	7,272	6,976
55-64 years old	6,861	7,044	7,364	7,262	7,276
65-69 years old	1,454	1,594	1,636	1,629	1,684
70-74 years old	529	565	586	632	675
75 years and over	212	230	253	277	300
Total Class 2 Drivers in Alberta	28,285	28,654	28,750	28,069	27,682
Female					
18-24 years old	74	89	93	91	77
25-34 years old	1,654	1,637	1,611	1,509	1,442
35-44 years old	3,508	3,578	3,610	3,514	3,508
45-54 years old	3,443	3,453	3,360	3,194	3,109
55-64 years old	2,205	2,324	2,544	2,560	2,604
65-69 years old	321	362	357	364	391
70-74 years old	75	86	106	109	117
75 years and over	16	18	18	26	31
Total Female Class 2 Drivers in Alberta	11,296	11,547	11,699	11,367	11,279





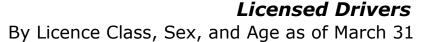
	2014	2015	2016	2017	2018
Male					
18-24 years old	257	256	246	251	224
25-34 years old	2,267	2,243	2,213	2,102	2,050
35-44 years old	3,565	3,591	3,553	3,530	3,470
45-54 years old	4,461	4,374	4,225	4,078	3,867
55-64 years old	4,656	4,720	4,820	4,702	4,672
65-69 years old	1,133	1,232	1,279	1,265	1,293
70-74 years old	454	479	480	523	558
75 years and over	196	212	235	251	269
Total Male Class 2 Drivers in Alberta	16,989	17,107	17,051	16,702	16,403

⁽²⁾ Drivers holding a Class 2 licence may professionally drive any motor vehicle that the holder of a Class 3, 4, or 5 driver's licence is allowed to drive, a bus, or a Class 1 or 6 vehicle as a learner.






	2014	2015	2016	2017	2018
Class 3 ⁽³⁾					
Total					
18-20 years old	240	207	173	101	121
21-24 years old	1,756	1,710	1,578	1,363	1,210
25-34 years old	13,185	13,147	12,798	12,185	11,418
35-44 years old	16,858	17,067	17,127	17,063	17,206
45-54 years old	27,377	25,873	24,463	23,091	22,096
55-64 years old	37,300	38,069	38,397	38,383	38,302
65-69 years old	16,275	16,618	17,006	17,109	17,296
70-74 years old	13,219	13,697	14,023	14,745	15,530
75-79 years old	6,858	7,140	7,404	7,667	7,970
80 years and over	2,698	2,906	3,185	3,363	3,575
Total Class 3 Drivers in Alberta	135,766	136,434	136,154	135,070	134,724
Female					
18-20 years old	16	12	14	10	10
21-24 years old	115	120	125	115	106
25-34 years old	861	870	885	889	855
35-44 years old	1,470	1,494	1,497	1,495	1,521
45-54 years old	2,595	2,552	2,499	2,417	2,401
55-64 years old	2,924	3,080	3,202	3,351	3,488
65-69 years old	1,106	1,124	1,188	1,216	1,228
70-74 years old	837	903	909	970	1,051
75-79 years old	275	296	331	363	391
80 years and over	58	69	79	76	85
Total Female Class 3 Drivers in Alberta	10,257	10,520	10,729	10,902	11,136





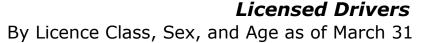
	2014	2015	2016	2017	2018
Male					
18-20 years old	224	195	159	91	111
21-24 years old	1,641	1,590	1,453	1,248	1,104
25-34 years old	12,324	12,277	11,913	11,296	10,563
35-44 years old	15,388	15,573	15,630	15,568	15,685
45-54 years old	24,782	23,321	21,964	20,674	19,695
55-64 years old	34,376	34,989	35,195	35,032	34,814
65-69 years old	15,169	15,494	15,818	15,893	16,068
70-74 years old	12,382	12,794	13,114	13,775	14,479
75-79 years old	6,583	6,844	7,073	7,304	7,579
80 years and over	2,640	2,837	3,106	3,287	3,490
Total Male Class 3 Drivers in Alberta	125,509	125,914	125,425	124,168	123,588

⁽³⁾ Drivers holding a Class 3 licence may professionally drive any motor vehicle that the holder of a Class 5 licence may drive, a single motor vehicle with 3 or more axles, a motor vehicle with 3 or more axles that is towing a trailer with one or more axles (if the trailer is not equipped with airbrakes), or a Class 2 or 4 type vehicle without passengers (bus, taxi, ambulance), a Class 1, 2, or 6 vehicle as a learner. Holders of Class 3 licences may not drive a vehicle that can seat more than 15 people including the driver, or a vehicle that transports passengers for hire.





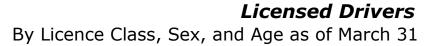
	2014	2015	2016	2017	2018
Class 4 ⁽⁴⁾					
Total					
18-20 years old	152	172	173	126	120
21-24 years old	1,430	1,479	1,418	1,450	1,422
25-34 years old	8,718	8,668	8,615	8,876	9,225
35-44 years old	9,817	9,798	9,782	10,291	10,780
45-54 years old	7,810	7,927	7,786	7,901	8,170
55-64 years old	4,907	5,108	5,228	5,340	5,557
65-69 years old	730	833	887	876	995
70-74 years old	250	262	274	302	340
75 years and over	107	127	137	151	163
Total Class 4 Drivers in Alberta	33,921	34,374	34,300	35,313	36,772
Female					
18-20 years old	64	88	80	53	50
21-24 years old	579	584	593	612	588
25-34 years old	3,210	3,224	3,158	3,063	3,037
35-44 years old	2,891	2,893	2,876	2,899	2,893
45-54 years old	2,149	2,142	2,060	1,932	1,934
55-64 years old	1,150	1,179	1,210	1,217	1,217
65-69 years old	98	118	127	118	136
70-74 years old	26	27	26	36	42
75 years and over	13	13	16	17	15
Total Female Class 4 Drivers in Alberta	10,180	10,268	10,146	9,947	9,912






	2014	2015	2016	2017	2018
Male					
18-20 years old	88	84	93	73	70
21-24 years old	851	895	825	838	834
25-34 years old	5,508	5,444	5,457	5,813	6,188
35-44 years old	6,926	6,905	6,906	7,392	7,887
45-54 years old	5,661	5,785	5,726	5,969	6,236
55-64 years old	3,757	3,929	4,018	4,123	4,340
65-69 years old	632	715	760	758	859
70-74 years old	224	235	248	266	298
75 years and over	94	114	121	134	148
Total Male Class 4 Drivers in Alberta	23,741	24,106	24,154	25,366	26,860

⁽⁴⁾ Drivers holding a Class 4 licence may professionally drive a taxi, ambulance, or bus (including a school or kindergarten bus) that seats fewer than 25 people including the driver, all motor vehicles included under Class 5, or a Class 1, 2, 3, or 6 vehicle as a learner.





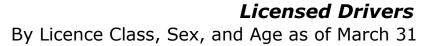
	2014	2015	2016	2017	2018
Class 5 ⁽⁵⁾					
Total					
16-17 years old	33,351	34,293	35,326	35,474	35,035
18-20 years old	95,095	96,446	95,387	94,233	94,658
21-24 years old	179,223	181,332	179,839	174,470	170,183
25-34 years old	546,227	568,516	581,444	579,419	573,484
35-44 years old	476,428	493,194	505,235	512,448	525,152
45-54 years old	461,865	463,597	463,803	456,798	453,332
55-64 years old	373,100	388,405	403,306	410,779	421,819
65-69 years old	119,469	127,640	135,376	138,356	143,552
70-74 years old	78,479	82,843	86,837	94,979	103,347
75-79 years old	54,926	56,599	58,874	61,645	65,078
80 years and over	53,086	55,240	57,962	60,096	62,611
Total Class 5 Drivers in Alberta	2,471,249	2,548,105	2,603,389	2,618,697	2,648,251
Female					
16-17 years old	14,730	15,453	16,108	16,300	16,190
18-20 years old	43,300	43,967	43,829	43,588	44,002
21-24 years old	84,182	84,937	84,693	82,723	80,975
25-34 years old	270,085	280,018	286,903	287,520	286,712
35-44 years old	243,651	251,718	258,408	263,025	270,753
45-54 years old	247,817	247,555	246,397	241,590	239,385
55-64 years old	204,626	212,955	221,667	225,682	232,107
65-69 years old	66,744	71,030	75,085	76,454	79,239
70-74 years old	44,095	46,625	49,023	53,514	58,171
75-79 years old	29,420	30,421	31,841	33,422	35,278
80 years and over	24,388	25,625	27,149	28,417	29,997
Total Female Class 5 Drivers in Alberta	1,273,038	1,310,304	1,341,103	1,352,235	1,372,809





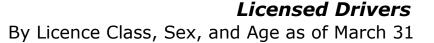
	2014	2015	2016	2017	2018
Male					
16-17 years old	18,621	18,840	19,218	19,174	18,845
18-20 years old	51,795	52,479	51,558	50,645	50,656
21-24 years old	95,041	96,395	95,146	91,747	89,208
25-34 years old	276,142	288,498	294,541	291,899	286,772
35-44 years old	232,777	241,476	246,827	249,423	254,399
45-54 years old	214,048	216,042	217,406	215,208	213,947
55-64 years old	168,474	175,450	181,639	185,097	189,712
65-69 years old	52,725	56,610	60,291	61,902	64,313
70-74 years old	34,384	36,218	37,814	41,465	45,176
75-79 years old	25,506	26,178	27,033	28,223	29,800
80 years and over	28,698	29,615	30,813	31,679	32,614
Total Male Class 5 Drivers in Alberta	1,198,211	1,237,801	1,262,286	1,266,462	1,275,442

⁽⁵⁾ Drivers holding a Class 5 licence may drive basic passenger vehicles.






	2014	2015	2016	2017	2018
Class 6 ⁽⁶⁾					
Total					
16-17 years old	115	103	122	118	98
18-20 years old	1,267	1,157	1,116	1,138	1,039
21-24 years old	6,279	5,982	5,761	5,358	5,097
25-34 years old	41,630	42,022	41,866	40,493	38,736
35-44 years old	53,669	54,136	54,332	54,130	54,731
45-54 years old	74,300	73,005	71,133	68,591	66,628
55-64 years old	71,802	75,452	78,487	79,304	80,308
65-69 years old	15,840	18,266	20,785	22,966	25,172
70-74 years old	7,257	7,991	8,950	10,536	12,440
75-79 years old	3,234	3,514	3,865	4,330	4,904
80 years and over	1,520	1,678	1,864	2,013	2,256
Total Class 6 Drivers in Alberta	276,913	283,306	288,281	288,977	291,409
Albeita					
Female					
16-17 years old	12	10	13	10	7
18-20 years old	118	109	99	84	77
21-24 years old	674	587	569	521	475
25-34 years old	5,598	5,627	5,524	5,242	5,004
35-44 years old	7,622	7,652	7,704	7,636	7,703
45-54 years old	10,290	10,492	10,551	10,384	10,198
55-64 years old	8,064	8,528	9,123	9,511	9,888
65-69 years old	1,730	2,004	2,231	2,459	2,746
70-74 years old	889	956	1,045	1,168	1,395
75-79 years old	371	412	437	477	534
80 years and over	118	126	147	170	193
Total Female Class 6 Drivers in Alberta	35,486	36,503	37,443	37,662	38,220






	2014	2015	2016	2017	2018
Male					
16-17 years old	103	93	109	108	91
18-20 years old	1,149	1,048	1,017	1,054	962
21-24 years old	5,605	5,395	5,192	4,837	4,622
25-34 years old	36,032	36,395	36,342	35,251	33,732
35-44 years old	46,047	46,484	46,628	46,494	47,028
45-54 years old	64,010	62,513	60,582	58,207	56,430
55-64 years old	63,738	66,924	69,364	69,793	70,420
65-69 years old	14,110	16,262	18,554	20,507	22,426
70-74 years old	6,368	7,035	7,905	9,368	11,045
75-79 years old	2,863	3,102	3,428	3,853	4,370
80 years and over	1,402	1,552	1,717	1,843	2,063
Total Male Class 6 Drivers in Alberta	241,427	246,803	250,838	251,315	253,189

⁽⁶⁾ Drivers holding a Class 6 licence may drive motorcycles.





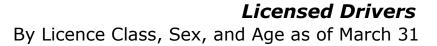
	2014	2015	2016	2017	2018
Class 7 ⁽⁷⁾					
Total					
14-15 years old	29,118	29,613	31,560	32,347	33,634
16-17 years old	27,758	27,517	28,654	28,505	29,091
18-20 years old	26,765	26,578	26,574	26,786	27,138
21-24 years old	23,346	23,304	22,693	22,367	22,259
25-34 years old	37,966	39,879	40,375	39,910	39,291
35-44 years old	18,643	19,563	19,856	20,300	20,769
45-54 years old	8,894	9,257	9,500	9,782	9,898
55-64 years old	3,875	4,237	4,483	4,705	4,997
65-69 years old	914	1,020	1,090	1,123	1,234
70-74 years old	526	528	577	615	674
75-79 years old	266	251	214	218	225
80 years and over	695	661	452	377	367
Total Class 7 Drivers in Alberta	178,766	182,408	186,028	187,035	189,577
Female					
14-15 years old	13,548	14,123	15,158	15,605	16,470
16-17 years old	13,874	13,713	14,378	14,326	14,470
18-20 years old	14,220	14,071	14,188	14,119	14,257
21-24 years old	13,672	13,630	13,392	13,220	12,949
25-34 years old	25,047	26,632	27,326	27,152	26,839
35-44 years old	13,151	13,971	14,394	14,945	15,503
45-54 years old	6,535	6,840	7,154	7,381	7,548
55-64 years old	2,772	3,019	3,246	3,397	3,648
65-69 years old	600	678	710	718	773
70-74 years old	365	352	369	400	438
75-79 years old	151	146	130	134	142
80 years and over	262	259	156	140	143
Total Female Class 7 Drivers in Alberta	104,197	107,434	110,601	111,537	113,180





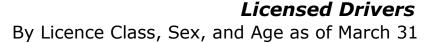
	2014	2015	2016	2017	2018
Male					
14-15 years old	15,570	15,490	16,402	16,742	17,164
16-17 years old	13,884	13,804	14,276	14,179	14,621
18-20 years old	12,545	12,507	12,386	12,667	12,881
21-24 years old	9,674	9,674	9,301	9,147	9,310
25-34 years old	12,919	13,247	13,049	12,758	12,452
35-44 years old	5,492	5,592	5,462	5,355	5,266
45-54 years old	2,359	2,417	2,346	2,401	2,350
55-64 years old	1,103	1,218	1,237	1,308	1,349
65-69 years old	314	342	380	405	461
70-74 years old	161	176	208	215	236
75-79 years old	115	105	84	84	83
80 years and over	433	402	296	237	224
Total Male Class 7 Drivers in Alberta	74,569	74,974	75,427	75,498	76,397

⁽⁷⁾ Drivers holding a Class 7 licence are learners in the Graduated Drivers Program.





	2014	2015	2016	2017	2018
Class 8 ⁽⁸⁾					
Total					
12-15 years old	1,699	1,739	1,801	1,875	2,087
16-17 years old	3,760	3,920	4,130	4,101	4,169
18-20 years old	19,398	18,638	18,211	18,258	18,674
21-24 years old	22,817	22,175	21,419	21,053	21,007
25-34 years old	37,890	39,243	38,121	37,352	37,293
35-44 years old	22,959	24,204	23,900	24,105	25,012
45-54 years old	19,920	20,709	21,198	21,268	21,694
55-64 years old	17,089	18,482	20,101	21,144	22,431
65-69 years old	7,453	8,256	9,120	9,453	10,108
70-74 years old	6,284	6,826	7,413	8,213	9,052
75-79 years old	7,256	7,698	8,263	8,839	9,498
80 years and over	21,993	23,940	26,227	28,244	30,841
Total Class 8 ID Cardholders in Alberta	188,518	195,830	199,904	203,905	211,866
Female					
12-15 years old	864	841	872	901	1,028
16-17 years old	2,005	2,153	2,189	2,179	2,216
18-20 years old	10,328	9,925	9,742	9,663	9,836
21-24 years old	11,685	11,195	10,875	10,667	10,691
25-34 years old	19,079	19,659	18,813	18,280	18,321
35-44 years old	12,015	12,731	12,721	12,708	12,962
45-54 years old	11,245	11,747	12,126	12,104	12,228
55-64 years old	10,995	11,723	12,718	13,240	13,996
65-69 years old	5,208	5,788	6,364	6,539	6,880
70-74 years old	4,577	4,879	5,219	5,768	6,321
75-79 years old	5,400	5,724	6,084	6,485	6,880
80 years and over	16,465	17,788	19,363	20,661	22,325
Total Female Class 8 ID Cardholders in Alberta	109,866	114,153	117,086	119,195	123,684





	2014	2015	2016	2017	2018
Male					
12-15 years old	835	898	929	974	1,059
16-17 years old	1,755	1,767	1,941	1,922	1,953
18-20 years old	9,070	8,713	8,469	8,595	8,838
21-24 years old	11,132	10,980	10,544	10,386	10,316
25-34 years old	18,811	19,584	19,308	19,072	18,972
35-44 years old	10,944	11,473	11,179	11,397	12,050
45-54 years old	8,675	8,962	9,072	9,164	9,466
55-64 years old	6,094	6,759	7,383	7,904	8,435
65-69 years old	2,245	2,468	2,756	2,914	3,228
70-74 years old	1,707	1,947	2,194	2,445	2,731
75-79 years old	1,856	1,974	2,179	2,354	2,618
80 years and over	5,528	6,152	6,864	7,583	8,516
Total Male Class 8 ID Cardholders in Alberta	78,652	81,677	82,818	84,710	88,182

⁽⁸⁾ ID cardholders only. Class 8 ID card holders are not counted as drivers, but they are included in the above table for reference only. Some drivers who are currently suspended may apply for Class 8 ID cards to replace their suspended driver's licence for the duration of their suspension period.