# Workplace injuries, illnesses and fatalities: Manufacturing, processing and packaging sector overview 2021

Workplace injuries and illnesses

### Injury claims

11 in 100 in this sector

**5,718** total injuries

**1,007** COVID-19

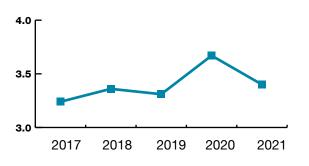
Age group with the highest injuries

**45-54** year olds **3.84** per 100 person years

Injuries by gender



### Injury trends 2017-2021\*

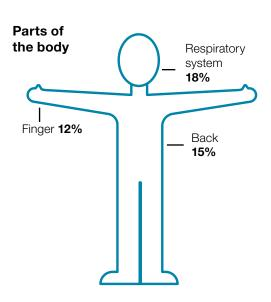


81%

### **Common injuries**

Types	
Sprains / strains / tears	50%
Wounds and bruises	25%
Other injuries	16%

Causes	
Bodily reaction and exertion	36%
Exposures to harmful substance	19%
Struck by or against objects	15%



### **Highest injuries**

### **Occupations**

13% Food and beverage processing workers 12%
Industrial meat cutting jobs

Other labourers in processing, manufacturing and utilities

9%







#### Industries\*

19.30

Foundries, iron and steel

**10.20** Fibreglass

and artificial stone production

9.98

Meat processing





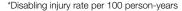


## Industry with higher COVID-19 claims\*



3.77

Meat processing

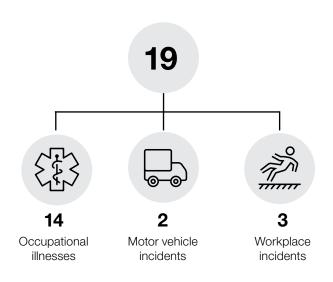




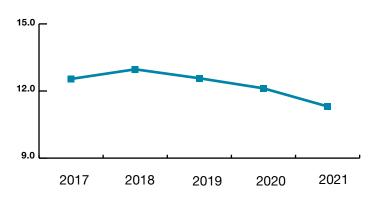
### Workplace injuries, illnesses and fatalities: Manufacturing, processing and packaging sector overview 2021

Workplace fatalities

### **Fatal injuries**



### Fatality trends 2017-2021\*



### **Highest fatalities**

#### **Occupations**

19% Industrial meat

cutting jobs



### Industries\*

1,370.00

Poultry loading services

13%

Other labourers in processing and manufacturing



197.20

Steel pipe manufacturing



### 86.51

13% Welders and

operators

related machine

Signs and advertising displays

- manufacturing



For more information, see the Workplace injury, illness and fatality statistics: provincial summary report.

https://open.alberta.ca/publications/ workplace-injury-illness-and-fatality-statistics-provincial-summary



<sup>\*</sup>Adjusted fatality rate per 100,000 person-years